

Cautionary statement

Any forward-looking statements concerning future economic and financial performance of O2 Czech Republic a.s. contained in this Presentation are based on assumptions and expectations of the future development of factors having material influence on the future economic and financial performance of O2 Czech Republic a.s.

These factors include, but are not limited to, public regulation in the telecommunications sector, future macroeconomic situation, development of market competition and related demand for telecommunications and other services.

The actual development of these factors, however, may be different. Consequently, the actual future results of economic and financial performance of O2 Czech Republic a.s. could materially differ from those expressed in the forward-looking statements contained in this Presentation. Although O2 Czech Republic a.s. makes every effort to provide accurate information, we cannot accept liability for any misprints or other errors.



Today's speakers



Jindřich Fremuth
CEO & Chairman of the Board



Tomáš Kouřil CFO & Vice-Chairman of the Board





Exclusive sport content & bundled proposition... ..driving accelerated O₂ TV base uptake

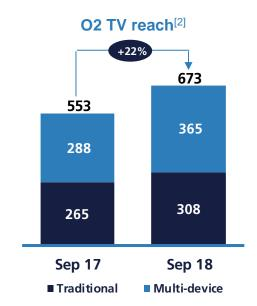




1Q16 2Q16 3Q16 4Q16 1Q17 2Q17 3Q17 4Q17 1Q18 2Q18 3Q18









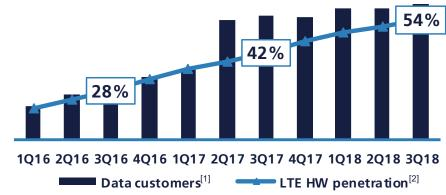
Demand for bundles, data centric tariffs & LTE smartphone focus... ...driving data traffic growth; data successfully monetized

Data centric & bundled proposition





Uptake in LTE HW penetration with further growth potential



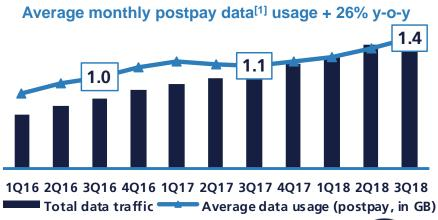
LTE smartphone & tablets/PCs sales focus



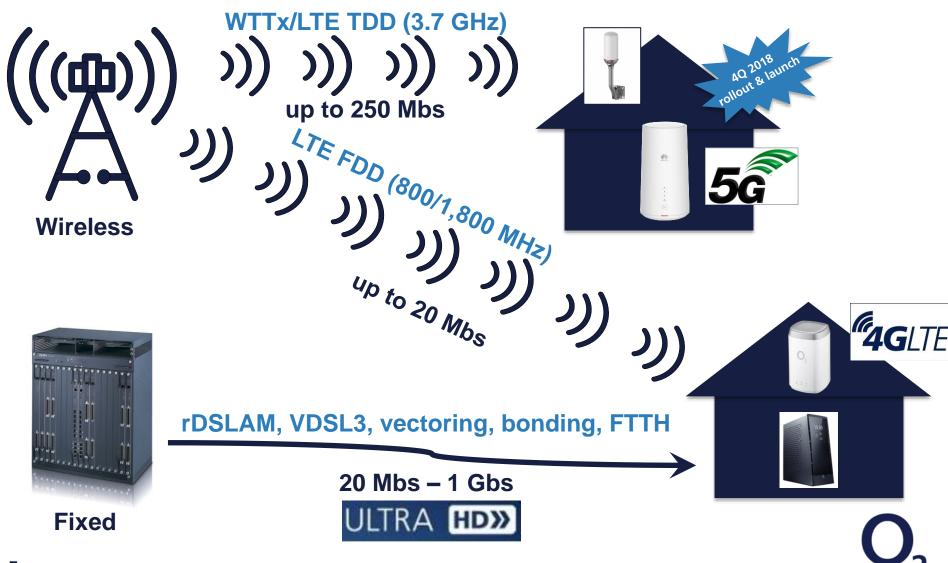








Expansion of technology agnostic broadband proposition with WTTx/LTE TDD solution using 3.7 GHz spectrum



Strong and improving performance in Slovakia... ...driven by growing base, improving mix & data uptake

ECH**BOX**

No. 1 4G LTE network coverage in Slovakia^[1]

- over 95% 4G LTE (800/1800 MHz) population coverage
- WTTx/FWA BB & Pay TV via LTE TDD (3.5/3.7 GHz) & 4G LTE
- national fiber backbone & transmission network expansion

Competitive data centric proposition

- rich data limits in top "O₂ Pausal" tariffs
- profitable LTE handset sales installment model
- **LTE HW penetration**^[2] at **55%** (+12 p.p. y-o-y)

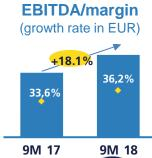
Growing base & ARPU; strong brand

- **blended APRU +3.7%** (postpaid +3%)[3]
- O2 SK voted "Operator of the Year" for the 8th consecutive year
- CSI maintained high at 81.7 points







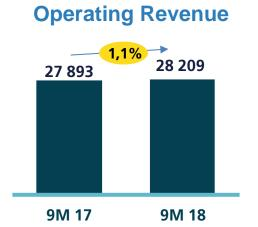






New proposition & Slovakia driving y-o-y revenue growth... growing EBITDA on the back of strict cost management

CZK millions	Jan - Sep 2018 ^[1]	Change 9M18 /9M17
Operating Revenue	28,209	+1.1%
CZ Fixed	7,768	
CZ Mobile	15,081	
Slovakia	5,524	
EBITDA	8,342	+6.9%
EBITDA margin	29.6%	
Net Income	4,217	+2.5%
Free Cash Flow	3,415	

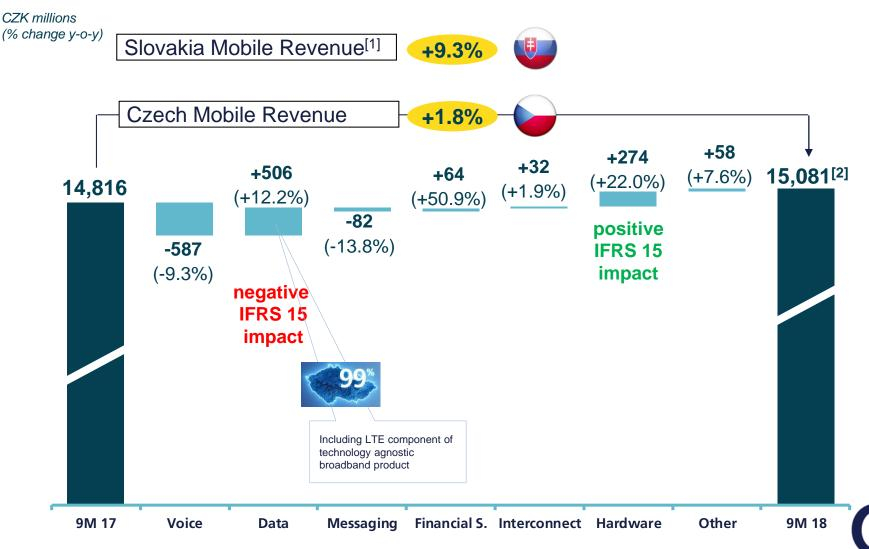






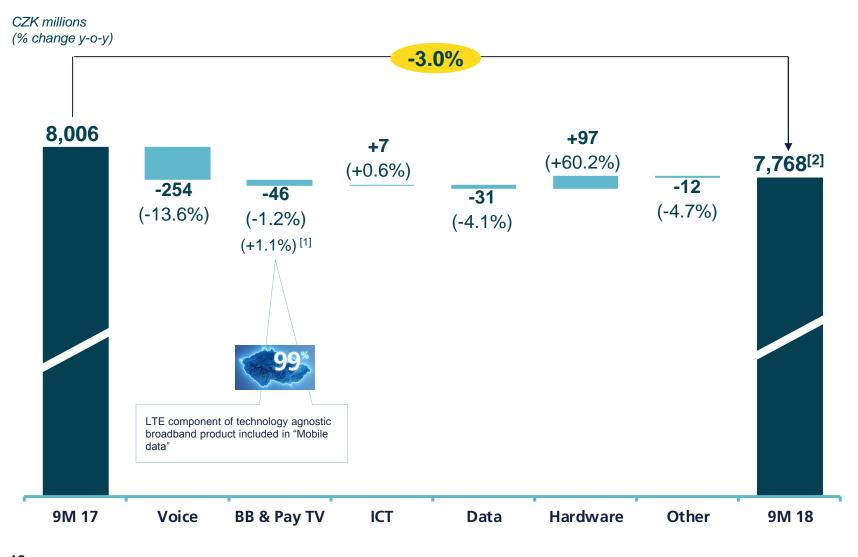


Double digit growth of data, financial services, and HW revenue... ...mobile data still include also technology agnostic BB product





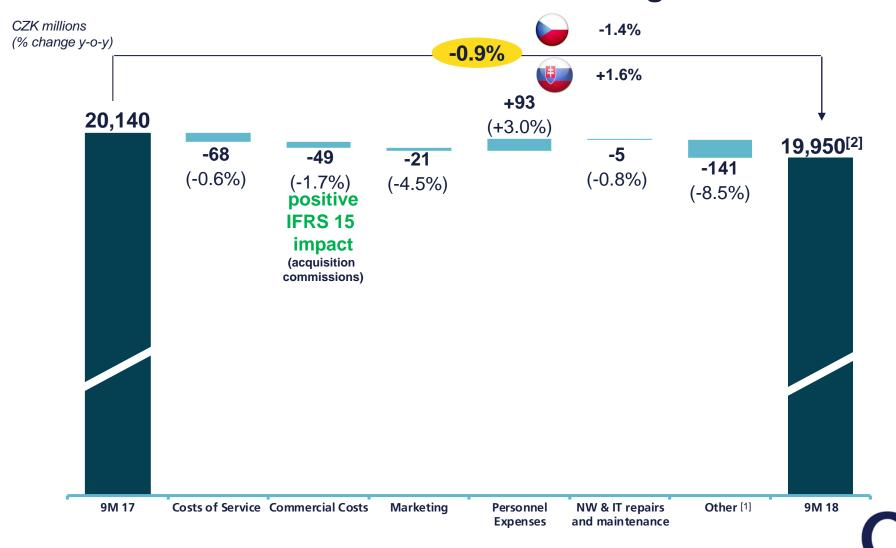
Fixed voice declining due to fixed to mobile substitution... ... technology agnostic BB product still in mobile data







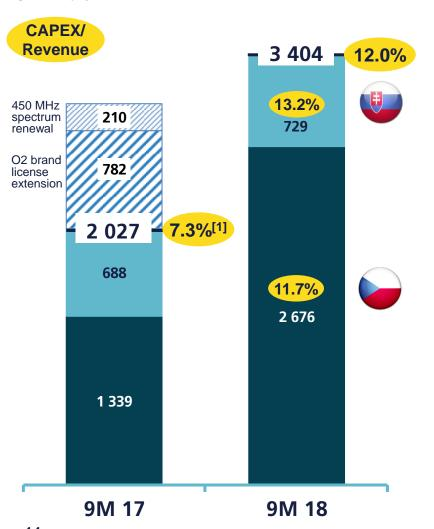
Cost base under control...with savings in Czech... ...and minor revenue related growth in Slovakia





Czech CAPEX spent on IT transformation & sport content... ...full year CAPEX/Revenue will exceed 10%

CZK millions



Slovakia (+5.9% y-o-y):

- Mobile NW capacity (transmission, backbone)
- 2G NW expansion to reduce national roaming

Czech Republic (+99.8% y-o-y^[1]):

- Sport content (Q3 2018)
 - UEFA Champions League (3 seasons till 2021)
 - Domestic Fortuna football league (4 seasons till 2022)
 - Domestic Tipsport ice-hockey league (5 seasons till 2023)
- IT transformation (Q3 and also in Q4 2018)
- Retail shops redesign





2017 shareholder remuneration distributed in 3Q... ...impacting cash & liabilities

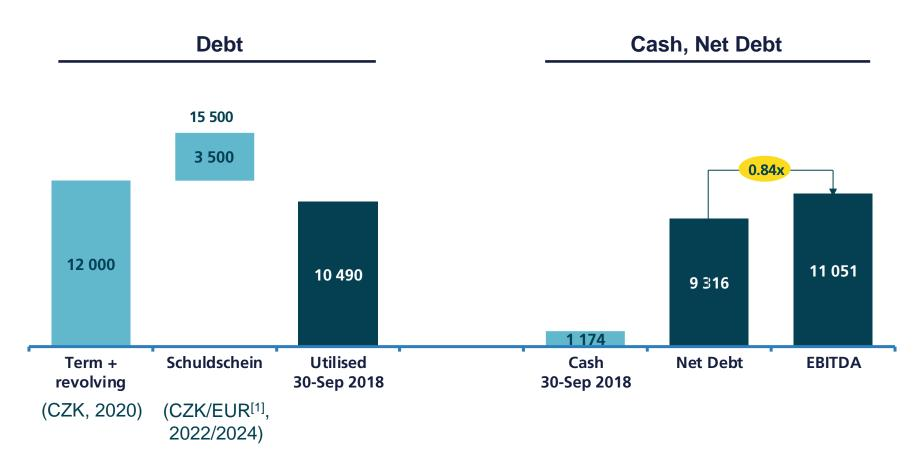
CZK millions	31 Dec 2017	30 Sep 2018	30 June 18 /31 Dec 17
Non-current assets	23,411	25,075	+7.1%
- of which intangible assets	16,815	17,488	+4.0%
- of which property, plant & equipment	5,636	5,843	+3.7%
Current assets	11,431	9,070	-20.7%
- of which cash & cash equivalents	4,088	1,174	-71.3%
Total assets	34,842	34,145	-2.0%
Equity	15,475	14,026	-9.4%
Non-current liabilities	10,887	11,651	+7.0%
- of which financial debt	10,448	10,458	+0.1%
Current liabilities	8,479	8,467	-0.1%





CZK 10.5bn debt utilized out of CZK 15.5bn capacity... ...Net Debt/EBITDA at low 0.8x, well below "up to 1.5x" guidance

CZK millions







Investor Relations contacts

Jakub Hampl Head of Investor Relations

T: +420 271 463 935

E: jakub.hampl@o2.cz

investor_relations@o2.cz www.o2.cz/spolecnost/en/investor-relations/

